





Business Activity Profile

December 2015

At a glance

The following table compares current month data with the previous month and the same time previous year.

		Compa	arison
Service/Product description	Dec 2015	Nov 2015	Dec 2014
Total Document Lodgements	28,291	25,982 8.89%	31,898 11.31%
Transfer Lodgements	6,460	5,993 7.79%	7,938 18.62%
Mortgage Lodgements	8,282	7,334 12.93%	9,354 11.46%
Searches	116,599	131,093 11.06%	146,637 20.48%
Electronic Advice of Sale Lodgements	5,045	5,743 12.15%	6,345 20.49%
Subdivisional Lots Created	1,061	851 24.68%	1,781 40.43%
Strata Lots Created	1,057	1,039 1.73%	979 7.97%
New Lots Created	2,118	1,890 12.06%	2,760 23.26%
Strata Plan and Survey Strata Plan Lodgements	237	244 2.87%	219 8.22%



More options for strata owners

Legislation to reform Western Australia's Strata Titles Act 1985 is expected to be introduced to Parliament in the second half of 2016 after extensive work by Landgate and input from stakeholders.

Landgate's Chief Executive Mike Bradford said amendments to the Act are being drafted.

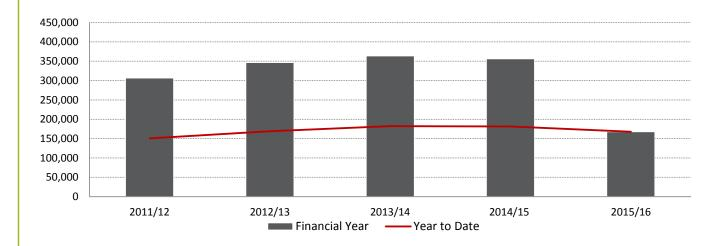
- "The draft amendments are a response to calls over many years for changes to strata laws to provide greater diversity and more housing options for the community, as well as better strata management practices," Mr Bradford said.
- "After two years of stakeholder consultation and a three-month public comment period, it is very pleasing that these much needed changes will be drafted.
- "The reforms will create more flexible and sustainable housing options, make shared communities more attractive and better meet Western Australia's future population needs."

Consultation feedback has contributed to a number of refinements to the reform proposals.

For more information visit **Strata Reform** on Landgate's website.

Total Document Lodgements, by financial year

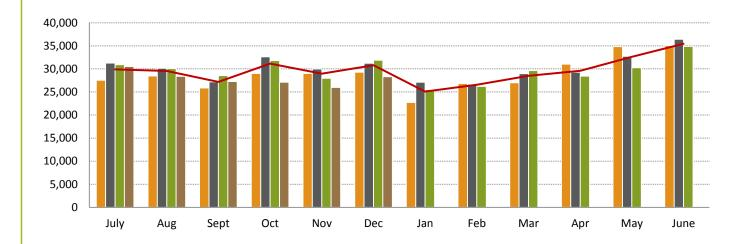
Total document lodgements 2015/16 (167,549) reflect a 7.53% decrease when compared to the same time 2014/15 (181,189).



Financial Year	11/12	12/13	13/14	14/15	15/16 YTD
Total Lodgements July to June	306,558	346,610	363,477	356,010	
Total Lodgements Year to Date	150,665	169,120	182,327	181,189	167,549

Total Document Lodgements, by month

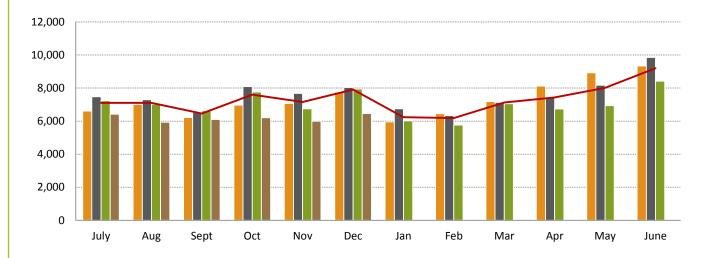
The number of documents lodged in December 2015 (28,291) increased 8.89% from the previous month (25,982) and decreased 11.31% from December 2014 (31,898).



	July	Aug	Sept	0ct	Nov	Dec	Jan	Feb	Mar	Apr	May	June
12/13	27,515	28,481	25,847	29,007	29,006	29,264	22,732	26,834	26,984	31,041	34,828	35,071
13/14	31,263	30,118	27,174	32,606	29,965	31,201	27,093	26,669	28,956	29,261	32,748	36,423
14/15	30,898	30,068	28,560	31,816	27,949	31,898	25,483	26,213	29,617	28,417	30,239	34,852
15/16	30,525	28,376	27,270	27,105	25,982	28,291						
3 Year Avg (12/13 - 14/15)	29,892	29,556	27,194	31,143	28,973	30,788	25,103	26,572	28,519	29,573	32,605	35,449

Transfer Lodgements, by month

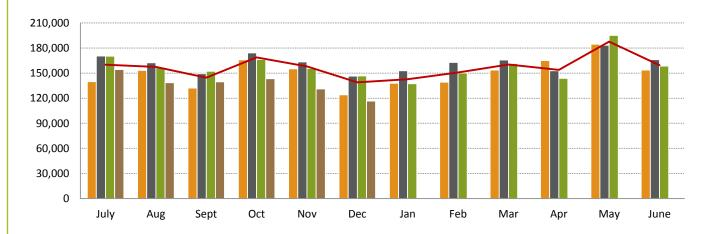
Transfer documents lodged in December 2015 (6,460) increased 7.79% from the previous month (5,993) and decreased 18.62% from December 2014 (7,938). The number of mortgages lodged during December 2015 (8,282) increased 12.93% from the previous month (7,334) and decreased 11.46% from December 2014 (9,354).



	July	Aug	Sept	0ct	Nov	Dec	Jan	Feb	Mar	Apr	May	June
12/13	6,606	7,007	6,217	6,969	7,068	7,756	5,952	6,452	7,181	8,116	8,923	9,337
13/14	7,475	7,294	6,530	8,085	7,672	8,036	6,741	6,335	7,131	7,449	8,175	9,851
14/15	7,228	7,016	6,626	7,759	6,742	7,938	6,018	5,759	7,053	6,730	6,940	8,413
15/16	6,414	5,927	6,106	6,204	5,993	6,460						
3 Year Avg (12/13 - 14/15)	7,103	7,106	6,458	7,604	7,161	7,910	6,237	6,182	7,122	7,432	8,013	9,200

Search Activities, by month

The number of searches for December 2015 (116,599) decreased 11.06% from the previous month (131,093) and decreased 20.48% from December 2014 (146,637).

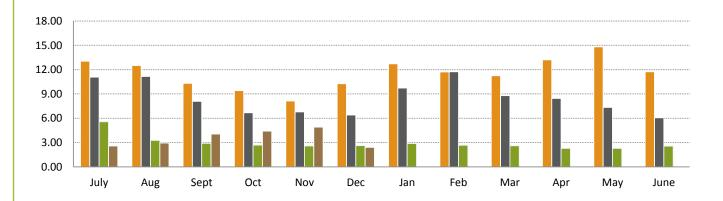


	July	Aug	Sept	0ct	Nov	Dec	Jan	Feb	Mar	Apr	May	June
12/13	139,829	153,219	132,088	165,964	155,039	124,079	137,875	139,189	153,605	165,040	184,617	153,749
13/14	170,374	162,359	149,405	174,207	163,439	146,356	152,792	162,818	165,751	152,837	183,237	166,079
14/15	170,172	156,893	152,229	166,408	155,655	146,637	137,368	150,146	161,484	143,831	195,083	158,516
15/16	154,413	138,603	139,497	143,355	131,093	116,599						
3 Year Avg (12/13 - 14/15)	160,125	157,490	144,574	168,860	158,044	139,024	142,678	150,718	160,280	153,903	187,646	159,448

Time to register a transaction against a Certificate of Title, by month

Target: 75% of documents within 5.2 days

During December 2015 the average number of days to register a transaction against a Certificate of Title was 2.41 days, a decrease compared to the previous month (4.90 days).

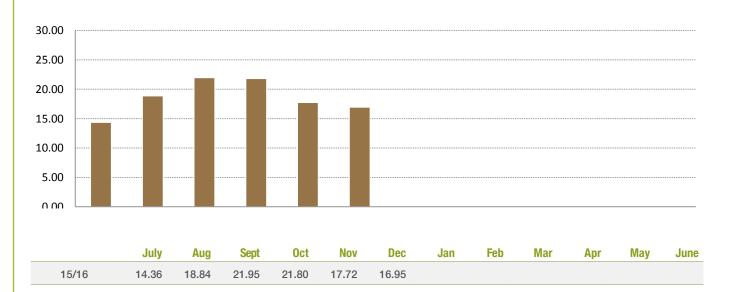


	July	Aug	Sept	Oct	Nov	Dec	Jan	Feb	Mar	Apr	May	June
12/13	13.05	12.50	10.31	9.42	8.13	10.26	12.72	11.72	11.25	13.20	14.82	11.74
13/14	11.08	11.16	8.08	6.68	6.79	6.41	9.73	11.73	8.80	8.45	7.35	6.07
14/15	5.56	3.26	2.90	2.68	2.59	2.62	2.88	2.66	2.61	2.28	2.29	2.55
15/16	2.57	2.95	4.06	4.41	4.90	2.41						

Time to register a Certificate of Title for a large subdivision, by month

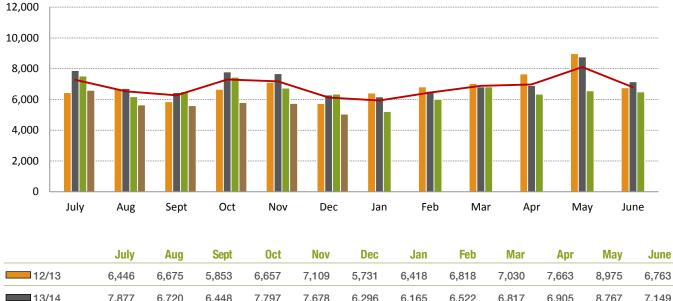
Target: 10 days

During December 2015 the average number of days to register a Certificate of Title for subdivisions was 16.95 days, a decrease compared to the previous month (17.72 days).



Electronic Advice of Sale (EAS) lodgements, by month

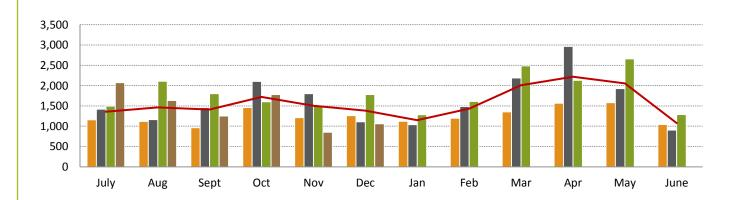
A total of 5,045 lodgements were registered during December 2015, a 12.15% decrease from the previous month (5,743) and a 20.49% decrease from December 2014 (6,345).



	July	Aug	Sept	UCT	Nov	Dec	Jan	reb	war	Apr	way	June
12/13	6,446	6,675	5,853	6,657	7,109	5,731	6,418	6,818	7,030	7,663	8,975	6,763
13/14	7,877	6,720	6,448	7,797	7,678	6,296	6,165	6,522	6,817	6,905	8,767	7,149
14/15	7,524	6,184	6,507	7,443	6,743	6,345	5,220	6,015	6,821	6,345	6,565	6,491
15/16	6,599	5,643	5,602	5,799	5,743	5,045						
3 Year Avg (12/13 - 14/15)	7,282	6,526	6,269	7,299	7,177	6,124	5,934	6,452	6,889	6,971	8,102	6,801

Number of subdivisional lots, by month

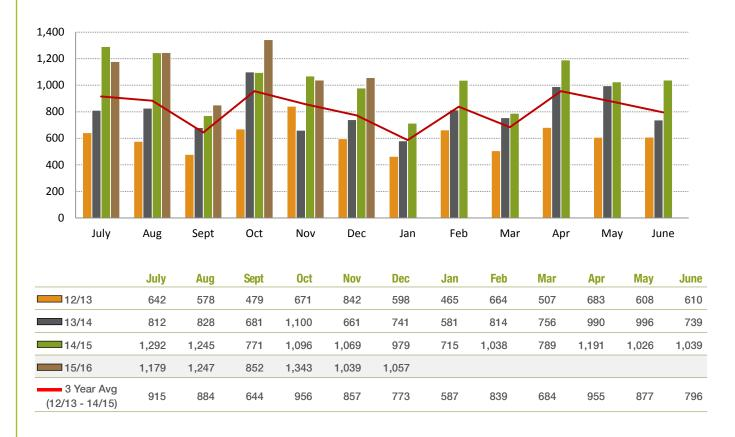
During December 2015, 1,061 subdivisional lots were created, a 24.68% increase from the previous month (851) and a 40.43% decrease from December 2014 (1,781).



	July	Aug	Sept	0ct	Nov	Dec	Jan	Feb	Mar	Apr	May	June
12/13	1,158	1,115	963	1,460	1,210	1,259	1,121	1,195	1,352	1,567	1,581	1,041
13/14	1,418	1,162	1,459	2,104	1,803	1,110	1,037	1,487	2,186	2,965	1,927	904
14/15	1,493	2,106	1,803	1,602	1,503	1,781	1,281	1,612	2,487	2,128	2,658	1,284
15/16	2,072	1,634	1,252	1,781	851	1,061						
3 Year Avg (12/13 - 14/15)	1,356	1,462	1,408	1,722	1,505	1,383	1,146	1,431	2,008	2,220	2,055	1,076

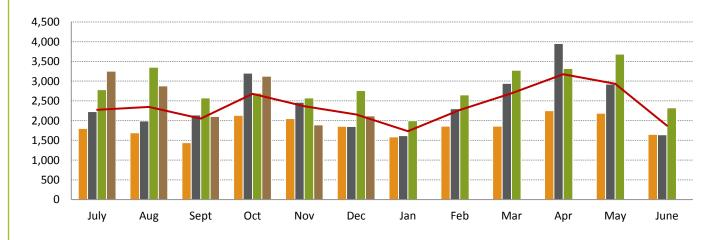
Number of Strata Title Lots, by month

During December 2015, 237 strata plans were lodged creating 1,057 strata lots, a 1.73% increase from the previous month (1,039) and a 7.97% increase from December 2014 (979).



Number of New Lots, by month

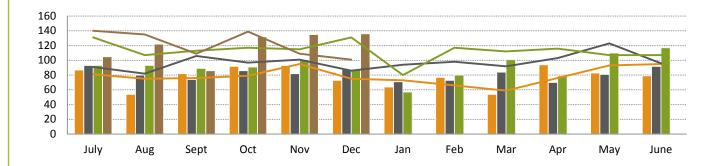
A total of 2,118 new lots were created during December 2015, a 12.06% increase from the previous month (1,890) and a 23.26% decrease from December 2014 (2,760).



	July	Aug	Sept	0ct	Nov	Dec	Jan	Feb	Mar	Apr	May	June
12/13	1,800	1,693	1,442	2,131	2,052	1,857	1,586	1,859	1,859	2,250	2,189	1,651
13/14	2,230	1,990	2,140	3,204	2,464	1,851	1,618	2,301	2,942	3,955	2,923	1,643
14/15	2,785	3,351	2,574	2,698	2,572	2,760	1,996	2,650	3,276	3,319	3,684	2,323
15/16	3,251	2,881	2,104	3,124	1,890	2,118						
3 Year Avg (12/13 - 14/15)	2,272	2,345	2,052	2,678	2,363	2,156	1,733	2,270	2,692	3,175	2,932	1,872

Strata Plans (SP) and Survey Strata Plans (SSP) lodged, by month

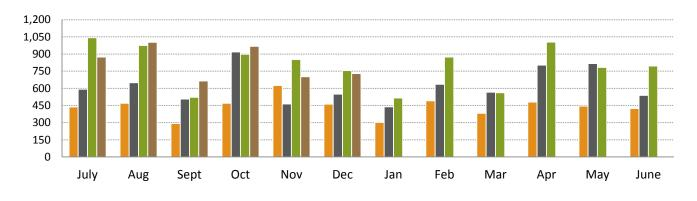
A total of 237 Strata Plans and Survey Strata Plans were lodged in December 2015, a 2.87% decrease from the previous month (244) and an 8.22% increase from December 2014 (219).



	July	Aug	Sept	Oct	Nov	Dec	Jan	Feb	Mar	Apr	May	June
12/13 SP	87	54	82	92	93	73	64	77	54	94	83	79
12/13 SSP	81	75	76	79	95	75	73	66	59	76	93	95
13/14 SP	93	80	74	86	82	88	71	73	84	70	81	92
13/14 SSP	91	82	106	97	101	86	94	98	92	103	123	96
14/15 SP	93	93	89	91	101	88	57	80	101	79	110	117
14/15 SSP	131	107	113	117	115	131	80	117	112	116	107	107
15/16 SP	105	122	86	132	135	136						
15/16 SSP	140	135	109	139	109	101						

Strata Plans (SP) and Survey Strata Plans (SSP) lots created requiring WAPC approval, by month

A total of 729 lots were created requiring WAPC approval in December 2015, a 3.85% increase from the previous month (702) and a 3.44% decrease from December 2014 (755).



	July	Aug	Sept	0ct	Nov	Dec	Jan	Feb	Mar	Apr	May	June
12/13 WAPC	437	469	292	469	625	461	302	491	382	480	445	423
12/13 WAPC EX	205	109	187	202	217	137	163	173	125	203	163	187
13/14 WAPC	592	649	506	919	463	549	439	635	566	803	817	539
13/14 WAPC EX	220	179	175	181	198	192	142	179	190	187	179	200
14/15 WAPC	1,043	975	522	899	852	755	516	874	562	1,005	783	795
14/15 WAPC EX	249	270	249	197	217	224	199	164	227	186	243	244
15/16 WAPC	873	1,003	665	968	702	729						
15/16 WAPC EX	306	244	187	375	337	328						

Note: "Ex" represents Exempt

Strata Lots (SL) created as a % of all lots created, by month

Strata lots represented 49.91% of All Lots Created in December 2015 (2,118).



Disclaimer

To the extent permitted by law, the Western Australian Land Information Authority trading as Landgate will in no way be liable to you or anyone else for any loss, damage or costs however caused (including through negligence) which may be directly or indirectly suffered arising from the use of or reliance on any information or data (including incomplete, out of date, wrong, inaccurate or misleading information or data) whether expressed or implied in the Report.

The information contained in this Report is provided by Landgate in good faith on an "as is" basis. The information is believed to be accurate and current at the date the Report was created. However changes in circumstances may affect the accuracy and completeness of the information. Landgate makes no representation or warranty as to the reliability, accuracy or completeness, merchantability or fitness for purpose of the information contained in this Report. You should not act on the basis of anything contained in this Report without first obtaining specific professional advice. It is not intended to provide the basis for any evaluation, decision or forecasting. You must make your own assessment of it and rely on it wholly at your own risk. Where there is any concern about accuracy and currency of the information in the Report, reference should be made to Landgate for verification.

To the extent permitted by law, all representations, warranties and other terms are excluded and where they cannot be excluded, any liability suffered arising out of use of the Report is limited to resupply.

Copyright

You may download and print the Report only for your personal and non-commercial use or use within your organisation for internal purposes, unless you have prior written approval.

Other than for the purposes of and subject to the conditions prescribed under the Copyright Act, you may not, in any form or by any means without Landgate's prior written permission

- a. adapt, reproduce, store, distribute, transmit, print, display, perform, publish or create derivative works from any part of the Report; or
- b. commercialise any information, products or services obtained from any part of the Report.

Requests to use copyright material should be addressed to Landgate, PO Box 2222, Midland WA 6036. Telephone +61 (0)8 9273 7373 or email: customerservice@landgate.wa.gov.au.

Any authorised reproduction however altered, reformatted or redisplayed must acknowledge the source of the information and that Landgate is the owner of copyright.